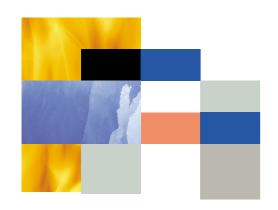
GS100

Thermal Imaging System for Quality Control in Glass Processing Applications



MP50 Process Imager







Thermal Imaging System for Glass Processes

The GS100 System is an automated temperature measurement system for glass bending, forming, annealing, and tempering processes.

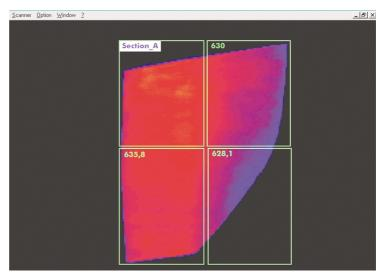
Benefits

- Improve profitability and product quality
- Reduce set-up time
- Detect defects quickly
- Automate quality monitoring for ISO 9000
- Reduce scrap

Features

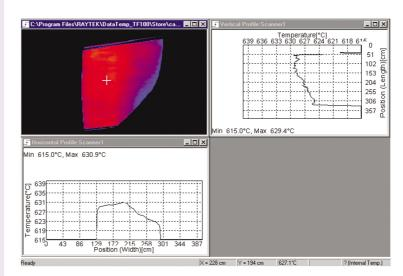
- View complete thermal images and temperature profiles
- Define product-specific configurations and data files
- Customize and display zones overlayed on thermal image
- Automatically analyze zone temperatures
- Fail-safe alarm logging
- Optional analog or digital outputs
- Languages supported: English, German, French, Finnish, Italian, Swedish

The GS100 Thermal Imaging System allows you to see what's happening in your glass process



Actual glass window thermogram showing heater zones

The grid overlay represents the heating element zones in the furnace. The average temperature of each zone is displayed in the corner. Zones can be tailored to each application depending on heater size and location. Temperatures for each zone are displayed as average, maximum, or minimum values. Serial or analog outputs can be configured to provide outputs proportional to each zone's temperature.

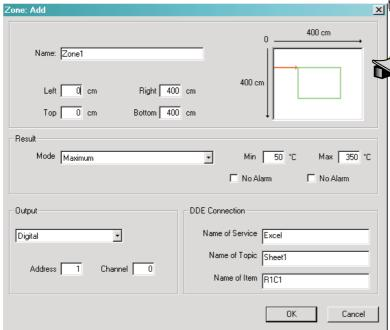


Actual thermogram showing temperature profiles

Thermal image data files can be recalled for subsequent analysis and display. As the cursor is moved around the thermal image to selected locations, the spot temperature and location (x- and y-coordinates) appear on the task bar. Move the cursor to selected spots, and the software displays the corresponding temperature profiles that intersect the spot location in the machine-direction and cross machine-direction.



The GS100 System features an easy-to-use "point and click" user interface



Zone Configuration Screen

The screen allows specification of zone name, size, location, temperature limits, signal processing, output module configuration, and DDE connection.

Custom Configurations

DataTemp GS100 Software allows custom configurations for any type of glass product or process

General Specify MP50 scan rate, PC COM ports, baud rate, and

native language

Temperature Adjust emissivity, temperature range, and

temperature units

Geometry Specify MP50 distance, installation angle, thermal image

dimensions, and units

Data File Define product name, date and time stamp for storing

images under alarm conditions, and data file storage path

Trigger "Trigger" images based on measured temperature or an

externally applied trigger signal

Zone Configure any number of rectangular zones by size and

location. Specify desired signal processing and alarm

conditions for each zone

Input/Output Specify COM port, addresses, and channel numbers

for optional analog or digital output modules and output

zone results on a specified COM port



Processing Image

The MP50 measures a line of 256 points using a rotating mirror that scans a 90° field-of-view up to 48 times per second. The scanning of a glass part is initiated by the measured temperature, or an external "trigger" signal. As each heated glass part traverses the field-of-view, a two-dimensional thermal image or "thermogram" is formed.

Installs in Minutes

The MP50 installs easily - just like a camera - and views the glass part from above... wherever it has a clear viewing path. Connecting the pre-wired cables (included) to a PC and entering installation dimensions in the GS100 Software completes the installation process.

GS100 System

RAYTGS100G51

- MP50G51 Process Imager (5 micron spectral response)
- DataTemp GS100 Software
- DTMP Software
- Industrial power supply
- RS232/485 Converter

GS100 Specifications

Temperature Range	200 to 950°C
System Accuracy	±0,5% of reading or ±3°C whichever is greater
Repeatability	±1°C
Optical Resolution	100:1 (90% energy) 300:1 (50% energy)
Ambient Operating Temperature ¹	0 to 50°C 180° with water cooling
Field of View (FOV)	90° or 45°
Number of Temp. Points	256
Scan Rate	48 Hz
Physical Dimensions	200 x 180 x 190 mm
Weight	7 kg

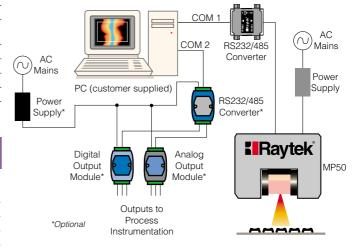
¹Contact Raytek for information regarding optional protective enclosures

Options and Accessories

Part Number	Description
XXXTMP50ACCC	MP50 carrying case
XXXTMP50AC485CB	RS485 cable extension
XXXTMP50ACPSCB	Power cable extension
XXXTMP50LS	Line laser sighting (option)
XXXMP50ACMP	Mounting plate for adjustable mounting base (or tripod)
XXXTMP50AMB	Adjustable mounting base
XXXSYS16DA	Digital output module 16 channel, open collector
XXXSYS4AA	Analog output module 4 channel, mA or V
XXXSYS485CV	RS232/RS485 Converter (needed for output modules)
XXXSYSPSWM	Wall mount power supply (24 VDC, 0,6 A) needed for analog /digital modules and SYS485CV converter

Easy Installation & Maintenance

The small size of the MP50 Process Imager allows installation at the exit of the furnace or forming sections. The MP50 connects to a standard PC operating Windows® NT4 or Windows® 2000. The system's RS485 digital interface insures reliable operation over long cable runs. The diagram below represents a typical system installation. Optional analog and digital (open collector) output modules operate from a second serial COM port on the PC. The PC never has to be opened to install the GS100 System.



www.raytek.com

for up-to-the-minute features

Raytek Automation Products: Noncontact Temperature Measurement Solutions For Industrial Applications

Worldwide Headquarters

Raytek Corporation Santa Cruz, CA USA

1 800 227 8074 1 831 458 1110 1 831 458 1239

automation@raytek.com

Raytek de Mexico, S.A. de C.V.

Puebla, Pue, Mexico 52 222 230 4380 52 222 230 4438 ventas@raytek.com.mx

Raytek China Company

Beijing, China (8610) 64392255 (8610) 64370285 info@raytek.com.cn

Raytek Japan, Inc.

Osaka, Japan 81 6 4390 5015 81 6 4390 5016 info@raytekjapan.co.jp

South American Headquarters

Raytek do Brasil Sorocaba, SP Brasil 55 15 233 6338 Tel: 55 15 233 6826 info@raytek.com.br

European Headquarters

Raytek GmbH Berlin, Germany

49 30 4 78 00 80 49 30 4 71 02 51 Fax: raytek@raytek.de

Raytek United Kingdom

Milton Keynes, UK 44 1908 630800 Tel: 44 1908 630900 ukinfo@raytek.com

Raytek France

Palaiseau, France Tel: 33 1 64 53 1540 Fax: 33 1 64 53 1544 raytek@wanadoo.fr

Raytek Schweiz:

Distribution und Service

COSMOS DATA AG

Binzstrasse 15 / 8045 Zürich Tel 01 463 75 45 / Fax 01 463 75 44

E-mail: info@cosmosdata.ch Internet: http://www.cosmosdata.ch







© 2002 Raytek GmbH (55526 Rev. A) 09/2002 Raytek, the Raytek logo, and DTMP are regisreduces, the hayes logy, and brind are legis-tered trademarks, and MP50 is a trademark of Raytek Corporation. Windows, Windows NT, and Windows 2000 are registered trademarks of Microsoft Corp. Specifications subject to change without notice.

